GAMMA-RAY SPECTRAL VARIABILITY OF CYG X-1

M. McConnell, J. Ryan University of New Hampshire, Durham, NH W. Collmar, V. Schönfelder, H. Steinle, A. Strong

Max Planck Institute (MPE), Garching, Germany

H. Bloemen, W. Hermsen, L. Kuiper

SRON - Utrecht, Utrecht, Netherlands

K. Bennett

Astrophysics Division, ESTEC, Noordwijk, Netherlands

B. Phlips

Universities Space Research Association, Washington, DC

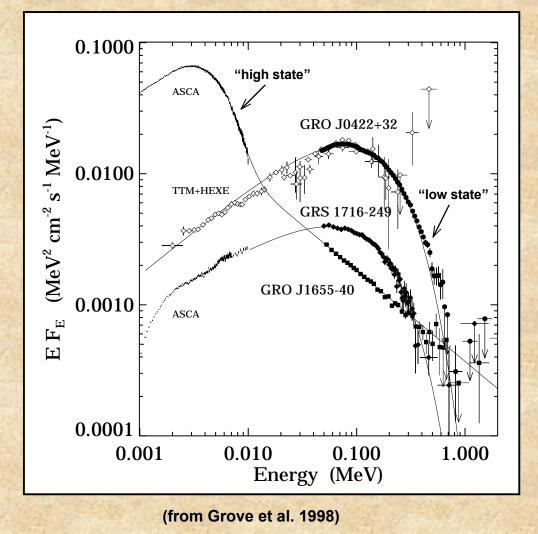
W. Paciesas

University of Alabama, Huntsville, AL

GAMMA 2001, Baltimore, Md, 4-6 April 2001

Spectral States of Galactic Black Holes

The behavior of Cygnus X-1 is much like that seen in other galactic black hole sources.



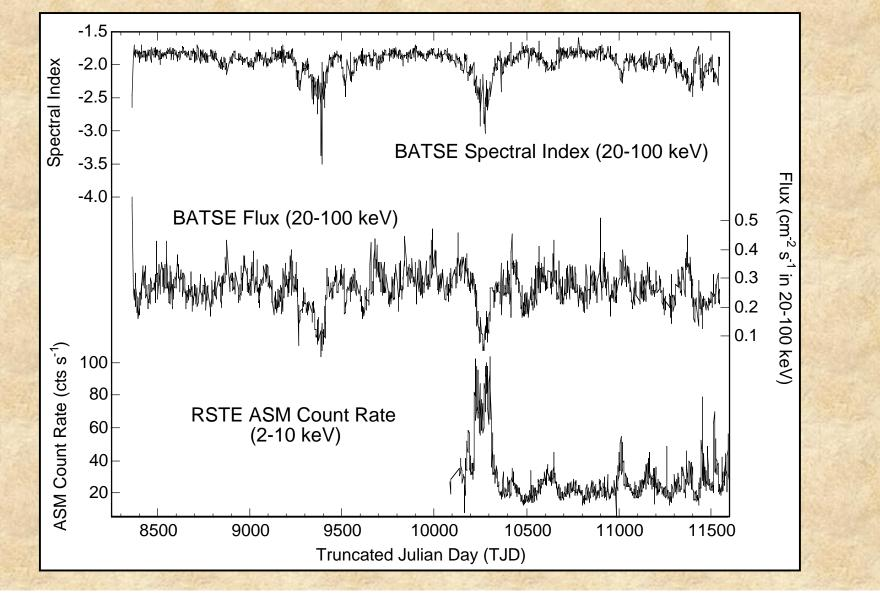
LOW STATE "breaking γ-ray state" low soft X-ray flux high hard X-ray flux "hard" X-ray spectrum

HIGH STATE "power-law γ-ray state" high soft X-ray flux low hard X-ray flux "soft" X-ray spectrum

The nature of the variability at energies above 1 MeV has not been clearly established.

Long-Term Variability of Cyg X-1

These data cover nearly the entire CGRO mission.



COMPTEL Observations

- » COMPTEL provides the best data at energies above 1 MeV.
- » Most COMPTEL data collected during the low X-ray state.
- » COMPTEL also collected data during two high state periods:
 - <u>CGRO Viewing Period 318.1</u>
 February 1-8, 1994. Not seen by COMPTEL.
 Consistent with extrapolation of hard X-ray spectrum.

 <u>CGRO Viewing Period 522.5</u> June 14-25, 1996. Significant signal seen by COMPTEL. Consistent with extrapolation of hard X-ray spectrum. (Level of hard X-ray flux higher than that during VP 318.1.)

Here we report on the results from an analysis of high state data collected during VP 522.5 and its comparison with a low state spectrum compiled from several weeks of CGRO data.

Low State Spectrum McConnell et al., ApJ, 543, 928 (2000)

- » Contemporaneous broad-band spectrum using data from BATSE, OSSE and COMPTEL.
- » Data selected for those periods with consistent hard X-ray flux.
- » Photon spectrum shows evidence for emission out to ~ 5 MeV.
- » Model fits originally performed in photon space. Recent analysis now incorporates full response information for both BATSE and OSSE.
- » Standard Comptonization models are inadequate above ~1 MeV.
- » A hybrid thermal / non-thermal model can provide an acceptable fit.

The spectrum requires a non-thermal component at high energies.

Hybrid Thermal / Non-Thermal Model

The XSPEC model COMPPS has been used to fit the data. Poutanen & Svensson – ApJ, 470, 249 (1996)

Models the data using an electron spectrum that consists of a thermal (Maxwellian) component plus a non-thermal (power-law) component.

The important parameters of the model include :

- the electron temperature (kT_e)
- power-law index (p_e) of the non-thermal component
- range (γ_{min} and γ_{max}) of the non-thermal component

6

optical depth of the corona (τ)

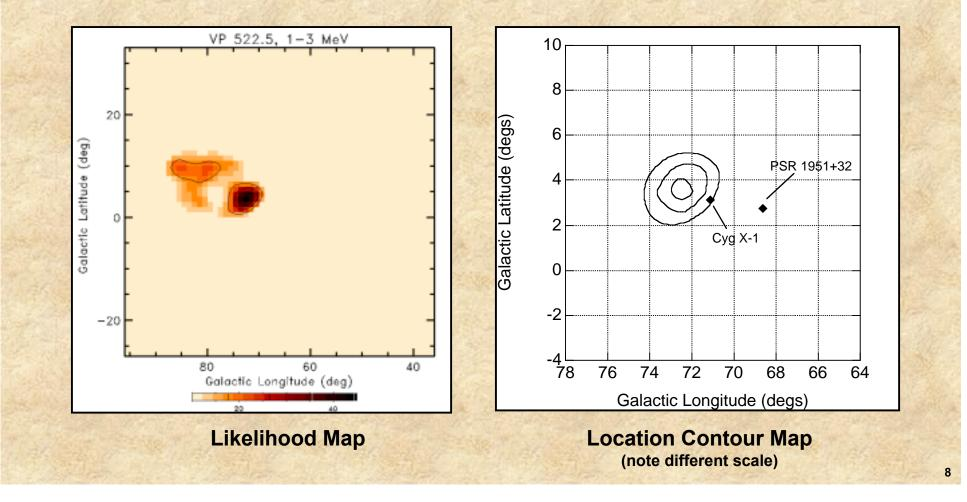
CGRO Viewing Period 522.5 (Target-of-Opportunity – high X-ray state)

- » Soft X-ray increase began on 10 May 1996 (RXTE, 2-12 keV).
- » Soft X-ray peak flux at 2 Crab on 19 May 1996 (pre-flare ~ 0.5 Crab)
- » Correlated decrease in hard X-rays (BATSE, 20-200 keV).
- » CGRO declared a target-of-opportunity (ToO) on June 13.
- » CGRO pointing (OSSE, COMPTEL, EGRET) began on June 14.
- » CGRO Z-axis pointed 5° from Cygnus X-1.
- » ToO observation (CGRO viewing period 522.5) lasted 11 days.

This high state period is clearly seen in the X-ray time history (panel 3) between TJD 10200 and TJD 10350.

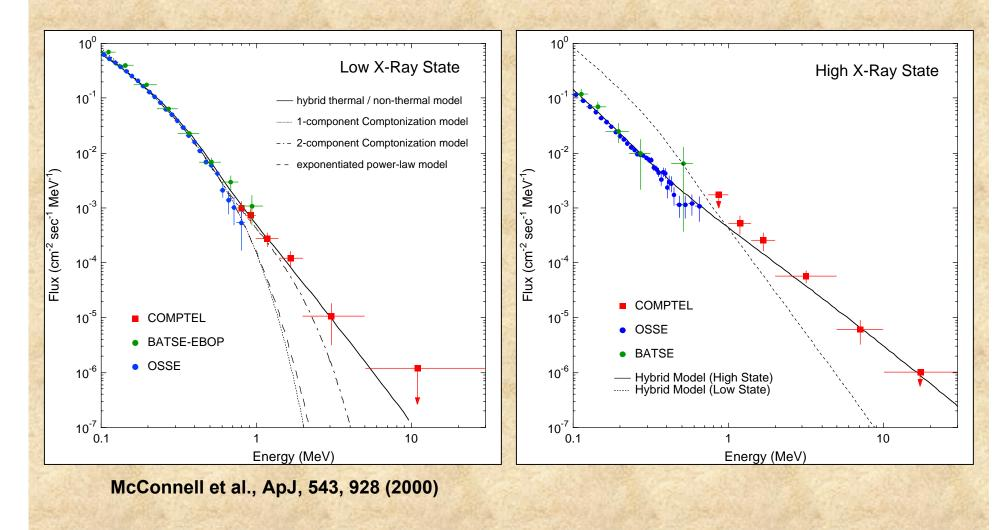
COMPTEL Imaging - VP 522.5

The 1-3 MeV COMPTEL image exhibited an unusually strong signal. No signal was visible at lower energies (0.75-1 MeV). This alone suggested that something unusual was taking place.



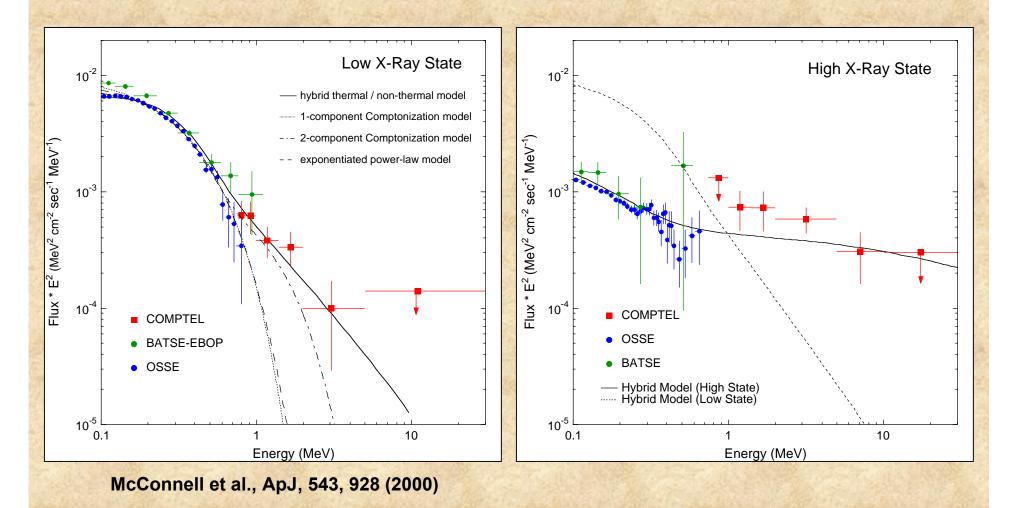
Flux Spectra

A comparison of low- and high-state spectra.



E² x Flux Spectra

A comparison of low- and high-state spectra.



High State Spectrum

- » A power-law with index of -2.6 provides a good fit to the data, with the power-law extending to at least 10 MeV.
- » The data is also well fit with a hybrid thermal / non-thermal model.
- » Good fits were obtained with three free parameters (kT_e , p_e , τ).
- » Two cases:
 - 1. Electron power law extending from $\gamma_{min} = 2$ to $\gamma_{max} = 1000$
 - 2. Electron power law extending from $\gamma_{min} = 2$ to $\gamma_{max} = 50$

The high energy power-law is inconsistent with emission from bulk motion Comptonization, which predicts a cutoff near 500 keV.

Low State vs. High State

Electron power-law range γ_{min} = 2 to γ_{max} = 1000

hybrid model fits to data > 100 keV

Errors represent estimated 90% confidence levels

Parameter	Low State	High State
kT _e	93 (+29,-12) keV	55 ± 8 keV
Pe	5.0 (+0.6,-0.4)	3.1 ± 0.4
τ	1.1 ± 0.4	1.0 (+0.7,-0.5)
Xv	0.933	0.877
ν	414	69

In the context of the hybrid model, the high state spectrum shows:

- 1) lower electron temperature
- 2) harder non-thermal electron component
- 3) no change in optical depth

Low State vs. High State

Electron power-law range $\gamma_{min} = 2$ to $\gamma_{max} = 50$

hybrid model fits to data > 100 keV

Errors represent estimated 90% confidence levels

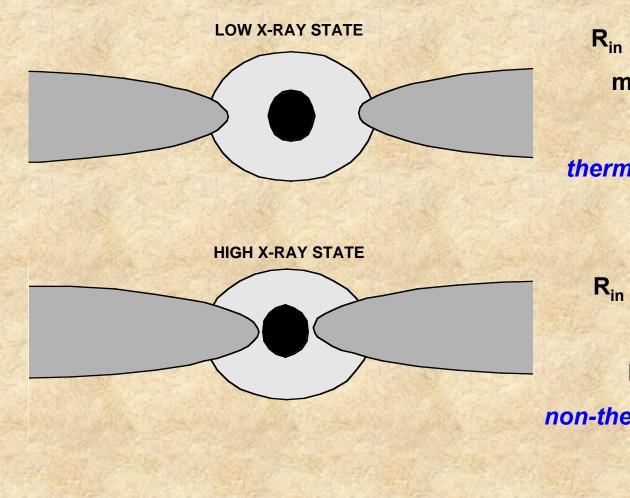
Parameter	Low State	High State
kT _e	87 (+21,-10) keV	46 (+6,-4) keV
Pe	5.1 (+0.7,-0.5)	2.0 ± 0.5
τ	1.2 ± 0.5	2.1 ± 0.7
Xv	0.994	0.877
ν	414	69

In the context of the hybrid model, the high state spectrum shows:

- 1) lower electron temperature
- 2) harder non-thermal electron component
- 3) no change in optical depth

Physical Interpretation

The results are generally consistent with models that suggest a change in the inner disk radius (e.g., Poutanen & Coppi, 1998; Gierlinski et al. 1999)



LOW STATE

R_{in} of thermal disk is large more energy in corona larger kT_e, larger p_e thermal component dominates

HIGH STATE

R_{in} of thermal disk is small more energy in disk lower kT_e, smaller p_e *non-thermal component dominates*

Summary

- » Composite CGRO spectra for both the low and high X-ray states.
- » The spectra exhibit bimodal spectral behavior, as seen in other galactic black hole candidates, with pivot point near 1 MeV.
- » Power-law spectrum of high state spectrum extends to at least 10 MeV, with no evidence for any cutoff.
- » This is inconsistent with bulk motion Comptonization models that predict a cutoff near 500 keV.
- » A hybrid thermal/non-thermal model can describe the data.
- » The results are generally consistent with a smaller inner disk radius for the high state (smaller kT_e during high state).
- » There is also evidence for additional non-thermal acceleration during high state (smaller p_e during high state).